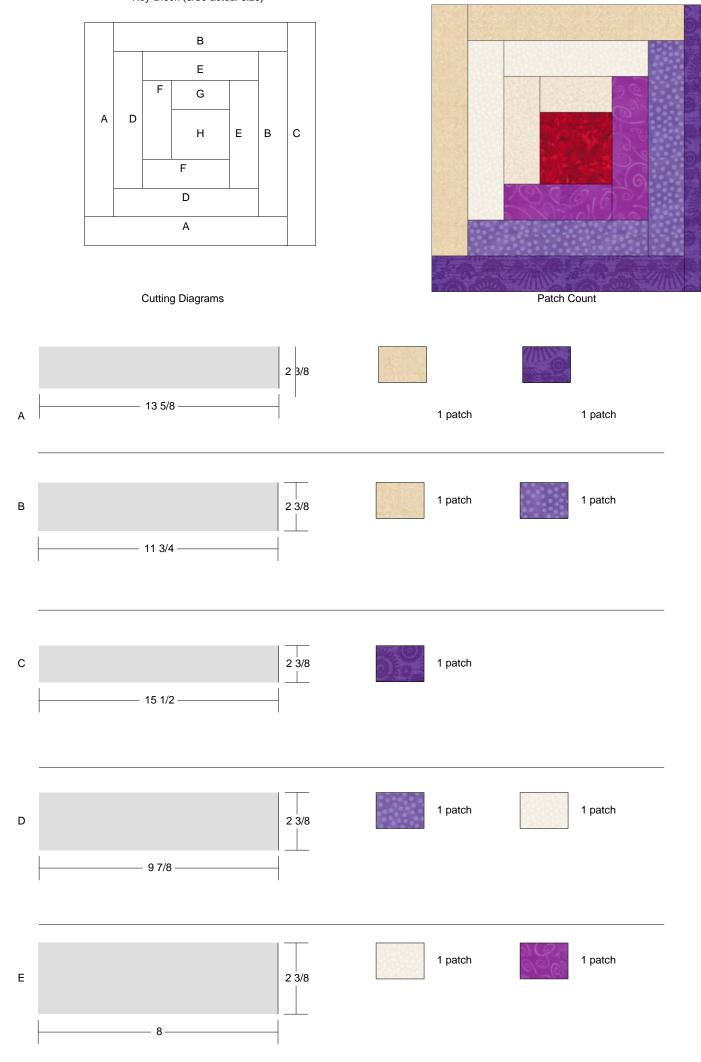
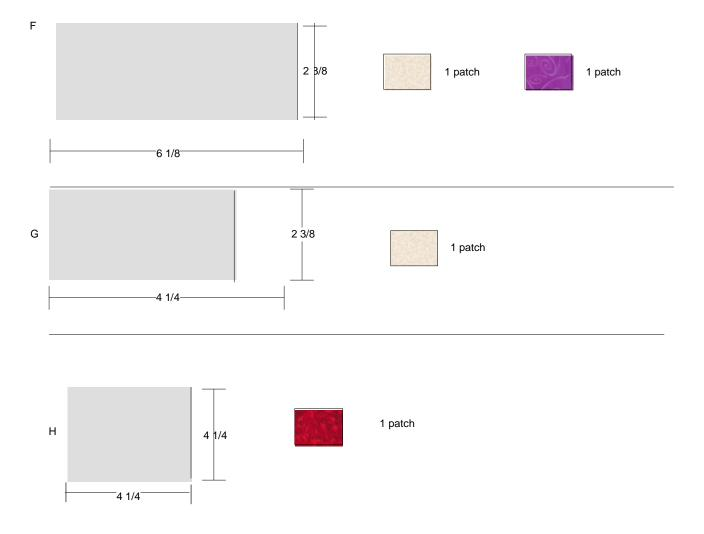
Quilters Unlimited June 2016 Block of the Month: Log Cabin

Key Block (8/50 actual size)





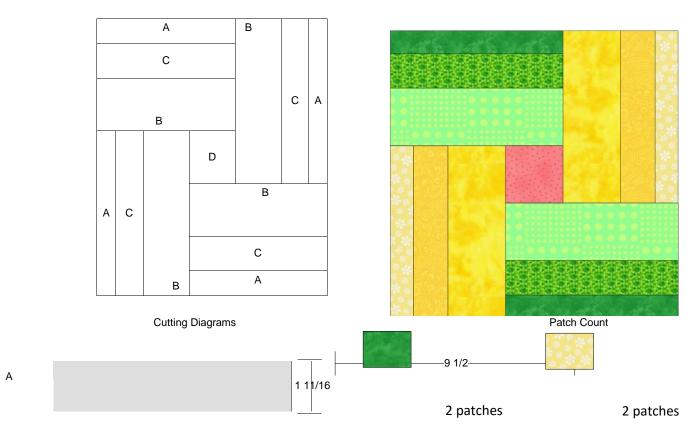
Instructions for "Log Cabin" as 15.000 by 15.000 (inches) block, printed from EQ7!!

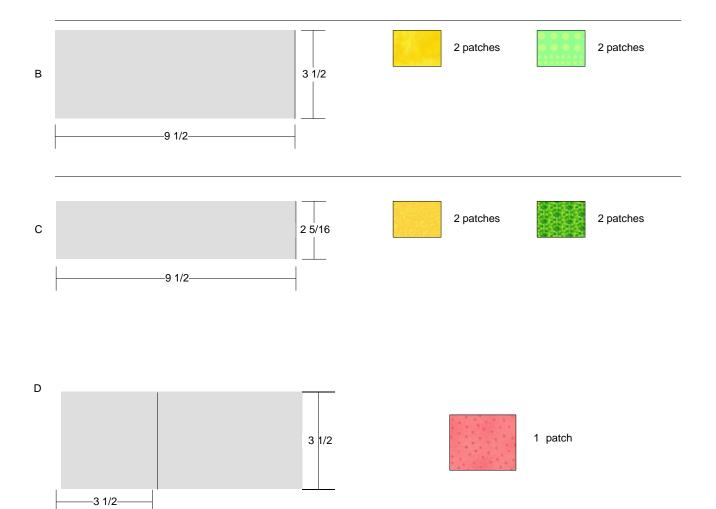
WovenLogs

(partial seams how-to at

http://quilting.about.com/od/quiltpatternsprojects/ss/woven-logs-quilt-pattern.htm#step1)

Key Block (8/50 actual size)





Instructions for "Woven Logs" as 15.000 by 15.000 (inches) block, printed from EQ7

That was easy.



 I sewed top and bottom strips, then left and right strips?
Courthouse steps.


Now what if.



2. I tried a pinapple block?

Instructions at http://crazymomquilts.blogspot.com/2014/10/how-to-make-pineapple-block-without.html

or paper piecing templates at http://www.quilterscache.com/P/Pineapple2Block.html



3. I used triangle logs for a twisted log cabin?