

Yes, National Pizza Month was October, but because we seem to be a month off this year, let's celebrate NOW. This observance began in October 1984, and was created by Gerry Durnell, the publisher of <u>Pizza</u> <u>Today</u> magazine. Some people observe National pizza month by consuming various types of pizzas or pizza slices or going to various pizzerias. During the month, some pizzerias give away free pizzas or pizza slices to customers or offer reduced-price promotions. Some businesses run fundraising drives, donating proceeds of pizza sales to benefit various organizations or charities. Some pizzerias create unique pizzas that they don't routinely offer. For example, Mamma Mia! Pizza Kitchen in Levelland, Texas created a pizza prepared with rattlesnake meat in 2009 to celebrate the month. (https://en.wikipedia.org/wiki/National\_Pizza\_Month )

We're going to celebrate pizza in fabric. Use your choice of a pieced 9-Patch (representing a deep dish pizza) or Fan pattern (representing thin crust pizza). Decorate with your favorite toppings (yoyo) pepperoni; round rings for onions; green/red/yellow pieces for peppers; let your imagination go wild! All blocks should be  $12 \frac{1}{2}$  unfinished. (Use 4 fans to make a full  $12 \frac{1}{2}$  inch pizza.)

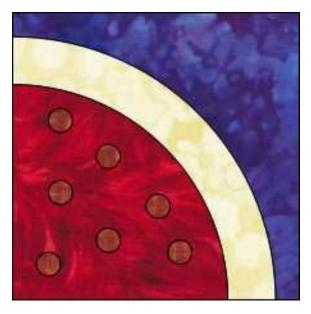
#### Deep Dish Pizza

Cheese Pizza



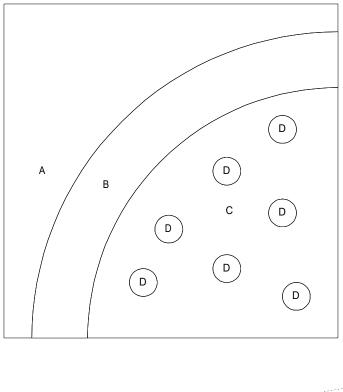


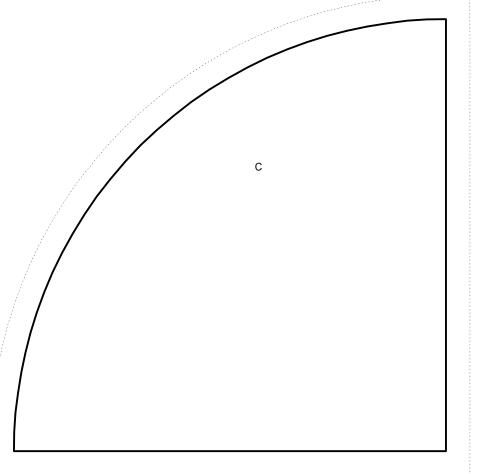
### Pepperoni Pizza



### pepperoni pizza

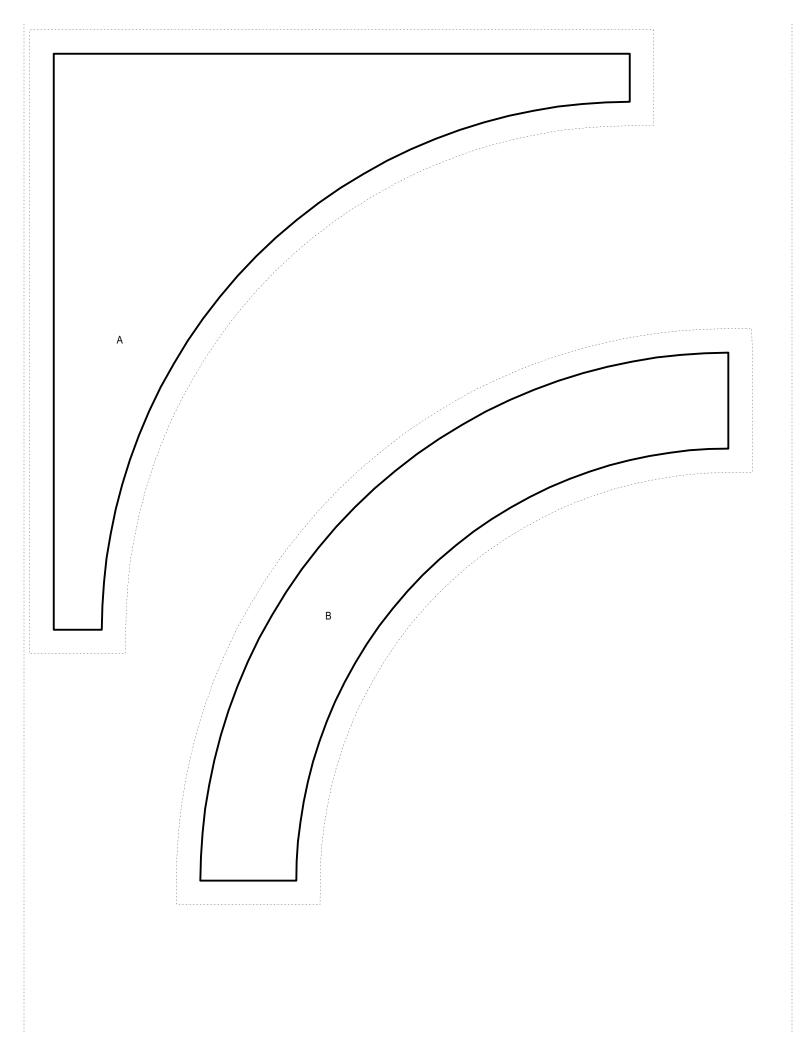
Key Block (29/50 actual size)

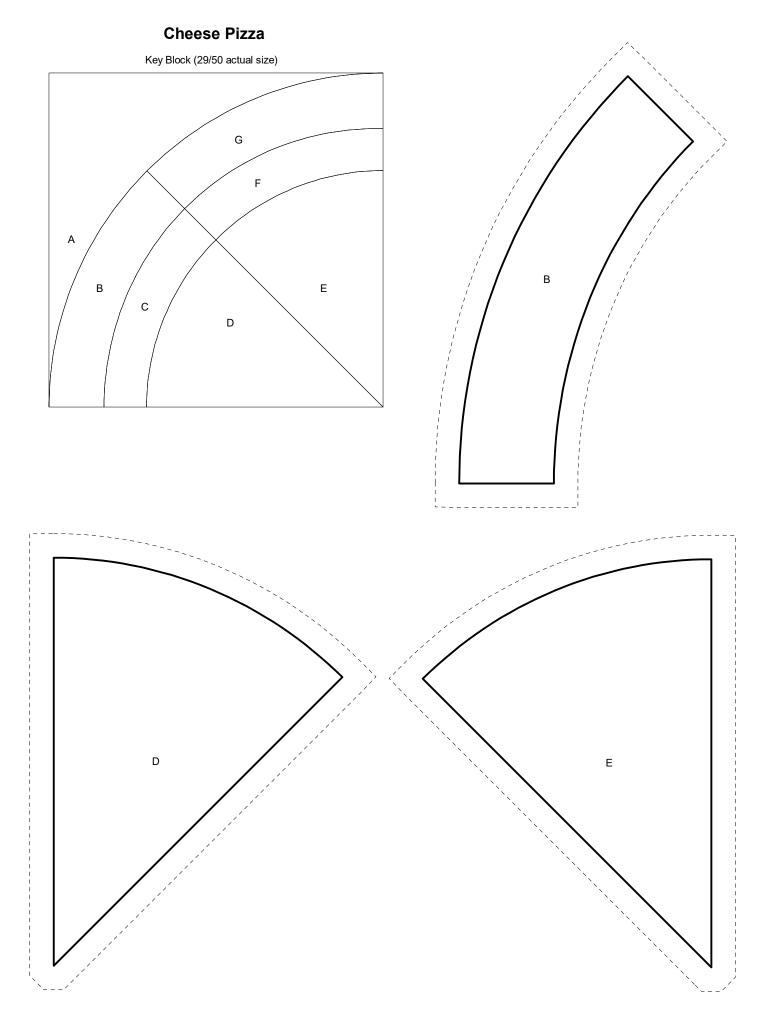





D

Templates for "pepperoni pizza" as 6.000 by 6.000 (inches) block in EQ8 Project "2018 BOM" printed from EQ8!








## Deep Dish Pizza

Key Block (1/5 actual size)

A	A	A
A	A	A
A	A	A

Cutting Diagrams



# Patch Count 4 patches 4 1/2



- 4 1/2 -